

EGBU1503

FAST RECOVERY GLASS PASSIVATED BRIDGE RECTIFIER Reverse Voltage:300Volts Forward Current:15.0 Amps

FEATURES

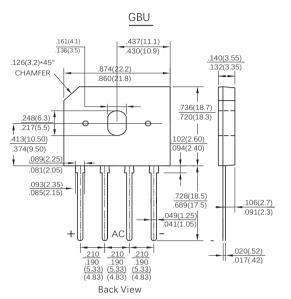
- Plastic package has Underwriters Laboratory Flammability Classification 94V-0
- Glass passivated chip junction
- · High current capability,Low forward voltage drop
- Soft recovery improves EMC performance
- · High temperature soldering guaranteed:260°C/10 seconds at terminals
- Component in accordance to RoHS 2015/863/EU

MECHANICAL DATA

- · Case: GBU molded plastic body
- Terminals: Plated leads solderable per MIL-STD-750,method 2026
- Mounting Position: Any

TYPICAL APPLICATIONS

Used in AC/DC bridge full wave rectification for SMPS, lighting ballaster, adapter, charger, home appliances, office equipment, and telecommunication applications.



Dimensions in inches and (millimeters)

MAXIMUM RATINGS AND ELECTRICAL CHARACTERISTICS

(Rating at 25° C ambient temperature unless otherwise specified. Single phase ,half wave , resistive or inductive load. For capacitive load,derate current by 20%.)

Parameters		Symbol	EGBU1503	Units
Maximum Reverse Peak Reverse Voltage		V _{RRM}	300	Volts
Maximum RMS Voltage		V _{RMS}	210	Volts
Maximum DC Blocking Voltage		V _{DC}	300	Volts
Maximum Average Forward Rectified Current, (See Fig 2)		I _{F(AV)}	15.0	Amps
Peak Forward Surge Current 8.3ms single half sine-wave superimposed on rated load		I _{FSM}	180	Amps
Rating for Fusing (t =8.3ms)		l²t	134	A ² S
Maximum Instantaneous Forward Voltage at 7.5A DC		V _F	1.05	Volts
Maximum DC Reverse Current at rated DC blocking voltage	T,=25℃		5	μΑ
	T,=125℃	R	100	μΑ
Typical Junction Capacitance (Note 1)		C,	82	pF
Typical thermal resistance Junction-Ambient (Note 2) Junction-Case		R _{əja} R _{əjc}	25 1.8	°C/W
Maximum reverse recovery time(Note3)		trr	35	ns
Operating junction and storage temperature range		T J T STG	-55 to +150	°C

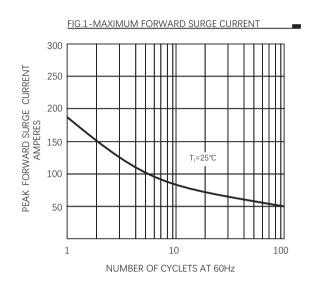
NOTE: 1.Measured at 1MHz and applied reverse voltage of 4.0 Volts.

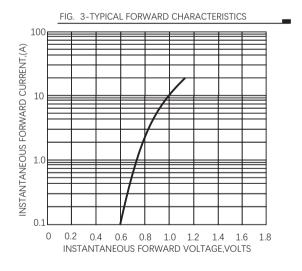
2 Unit mounted on 50mm x 50mm x 1.6mm copper plate heatsink

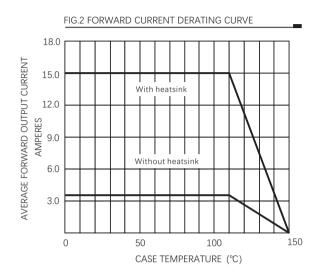
3.Test conditions: I_F=0.5A, I_R=1.0A, I_{RR}=0.25A



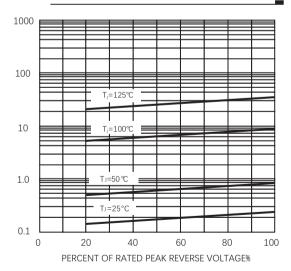
RATINGS AND CHARACTERISTIC CURVES EGBU1503













Friendship Reminder

- JiNan JingHeng (hereinafter referred to as JH) reserves the right to make changes to this document and its products and specifications at anytime without notice.
- Customers should obtain and confirm the latest product information and specifications before final design, purchase or use.
- JH makes no warranty, representation or guarantee regarding the suitability of its products for any particular purpose, nor does JH assume any liability for application assistance or customer product design.
- JH does not warrant or accept any liability with products which are purchased or used for any unintended or unauthorized application.
- No license is granted by implication or otherwise under any intellectual property rights of JH.
- JH's products are not authorized for use as critical components in life support devices or systems without express written approval of JH.