



Low VF SCHOTTKY BARRIER RECTIFIER

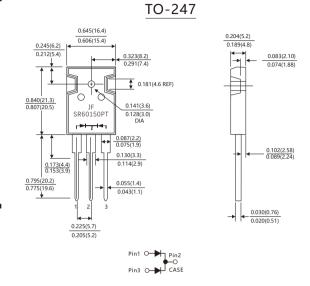
Reverse Voltage: 150Volts Forward Current: 60.0Amperes

FEATURES

- Plastic package has Underwriters Laboratory Flammability Classification 94V-0
- · Metal silicon junction ,majority carrier conduction
- Guard ring for overvoltage protection
- · Low power loss ,high efficiency
- · High current capability ,Low forward voltage drop
- · High surge capability
- For use in low voltage ,high frequency inverters, free wheeling ,and polarity protection applications
- · Dual rectifier construction
- High temperature soldering guaranteed :260 °C /10 seconds, 0.25"(6.35mm)from case
- · Component in accordance to 2015/863/EU

MECHANICAL DATA

- · Case: TO-247 molded plastic body
- · Terminals: Lead solderable per MIL-STD-750,method 2026
- · Polarity: As marked.
- · Mounting Position: Any



Dimensions in inches and (millimeters)

MAXIMUM RATINGS AND ELECTRICAL CHARACTERISTICS

(Ratings at 25°C ambient temperature unless otherwise specified)

Paramerters		Symbols	Value				Units
Maximum repetitive peak reverse voltage		Vrrm	150				V
Maximum RMS voltage		Vrms	106				V
Maximum DC blocking voltage		VDC	150				V
Maximum average forward rectified current(see Fig.1)	Per leg Total device	lf(AV)	IF(AV) 30.0 60.0				А
Peak forward surge current 8.3ms single half sine-wave superimposed on rated load,Per Leg (JEDEC method)		IFSM	300				А
Forward voltage at 30A per leg (Note 1)		VF	Тур.	0.82	Max.	0.90	V
Maximum instantaneous reverse current at rated DC blocking voltage(Note 1)	T₁=25°C	IR	Тур.	-	Max.	10	uA
	Tյ=125℃		Тур.	-	Max .	5.0	mA
Typical thermal resistance (Note 2)		Rejc	0.40				°C/W
Operating junction temperature range		Tı	- 55 To+150				°C
Storage temperature range		Тѕтс	- 55 To+150				°C

Notes: 1.Pulse test: 300 us pulse width, 1% duty cycle 2.Thermal resistance from junction to case



RATINGS AND CHARACTERISTIC OF SR60150PT

FIG.1-FORWARD CURRENT DERATING CURVE

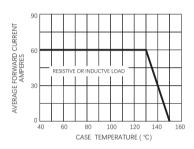


FIG.3-TYPICAL INSTANTANEOUS FORWARD CHARACTERISTICS

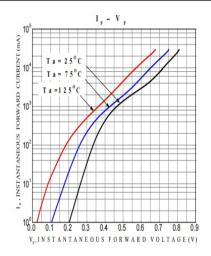


FIG.2-MAXIMUM NON-REPETITIVE PEAK FORWARD SURGE CURRENT

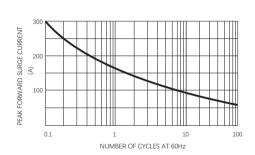
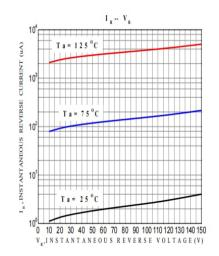


FIG.4-TYPICAL REVERSE CHARACTERISTICS





Friendship Reminder

- JiNan JingHeng (hereinafter referred to as JH) reserves the right to make changes to this document and its products and specifications at anytime without notice.
- Customers should obtain and confirm the latest product information and specifications before final design, purchase or use.
- JH makes no warranty, representation or guarantee regarding the suitability of its products for any particular purpose, nor does JH assume any liability for application assistance or customer product design.
- JH does not warrant or accept any liability with products which are purchased or used for any unintended or unauthorized application.
- No license is granted by implication or otherwise under any intellectual property rights of JH.
- JH's products are not authorized for use as critical components in life support devices or systems without express written approval of JH.