FEATURES

- · International standard package SOT-227
- · Very low VF
- · Extremely low switching losses
- · Low IRM-values
- . Component in accordance to RoHS 2015/863/EU

MECHANICAL DATA

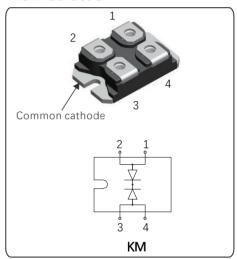
· Case: SOT-227

· Molding compound meets UL94V-0 flammability rating

· Polarity: As marked

SOT-227

Non isolated



TYPICAL APPLICATIONS

- · Rectifiers in switch mode power supplies(SMPS)
- · Welding
- · Converters

ABSOLUTE MAXIMUM RATINGS

| Parameters | Symbol | Test conditions | Value | Unit |
|---|--------|--|-----------|------|
| Maximum repetitive peak reverse voltage | Vrrm | | 100 | V |
| Maximum Continuous forward current, per diode | lF | 50% duty cycle @TC = 119°C, rectangular wave form | 320 | А |
| Single pulse forward current, per diode | IFSM | 10 ms, half Sine pulse,TC=25°C | 1400 | А |
| Maximum junction temperature | TJ | | 150 | °C |
| Maximum case temperature | Тс | | 150 | ℃ |
| Storage temperture | Tstg | | -55 ~ 150 | °C |



ELECTRICAL CHARACTERISTICS

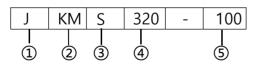
| Parameters | Symbol | Test conditions | Min | Тур | Max | Units |
|------------------------------------|--------|---|-----|-----|------|-------|
| Cathode to anodebreak down voltage | VBR | Ι _R =200μΑ | 100 | - | - | |
| Forward voltage | VF | I _F =160A T _J =25°C | | - | 0.92 | V |
| | | I _F =160A T _J =125°C | | - | 0.80 | |
| Reverse leakage current | lr | V _R =VRrated T _J =25℃ | | - | 500 | uA |
| | | V _R =VRrated T _J =125°C | | - | 100 | mA |

THERMAL MECHANICAL SPECIFICATIONS

| Parameters | Symbol | Test conditions | Min | Тур | Max | Units |
|-------------------------------|--------|----------------------|---------|------|-------|-------|
| Junction to case, per leg | Rthjc | | - | - | 0.19 | °C/W |
| Junction to case, per package | | | - | - | 0.095 | |
| Case to heatsink | Rthcs | Flat,greased surface | | 0.07 | | |
| Weight | | | | 30 | | g |
| Mounting torque | | | | 1.3 | | Nm |
| Case style | | | SOT-227 | | | |

ORDERING INFORMATION TABEL

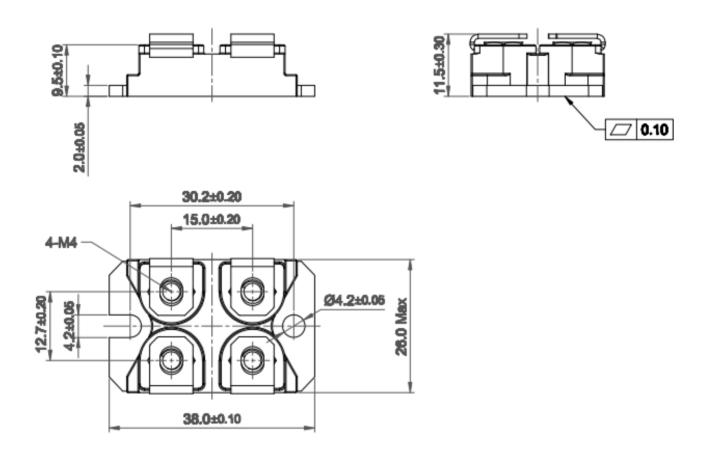
Device code



- 1 JH 's power module
- ② Circuit configuration (KM Non isolated)
- 3 Schottky Diodes
- 4 Maximum average forward current (320A)
- ⑤ Voltage rating(100V)



SOT-227package





Friendship Reminder

- JiNan JingHeng (hereinafter referred to as JH) reserves the right to make changes to this document and its products and specifications at anytime without notice.
- Customers should obtain and confirm the latest product information and specifications before final design, purchase or use.
- JH makes no warranty, representation or guarantee regarding the suitability of its products for any particular purpose, nor does JH assume any liability for application assistance or customer product design.
- JH does not warrant or accept any liability with products which are purchased or used for any unintended or unauthorized application.
- No license is granted by implication or otherwise under any intellectual property rights of JH.
- JH's products are not authorized for use as critical components in life support devices or systems without express written approval of JH.